530 Drive with 520R2 Pumphead



500 series cased pump

Features and benefits

- Colour display and intuitive menu structures provide visual status indication and minimal key presses
- Flow rates from 0.004 ml/min (0.0006 USGPH) to 3.5 L/min (55.48 USGPH)
- 520R, 520R2, 520REL, 520REM, 520REH, 520RET and 505L pumpheads available as standard, others available on request
- 2,200:1 speed control range from 0.1 rpm to 220 rpm in 0.1 rpm increments
- Keypad incorporates 3-level security PIN lock
- IP31 (NEMA 2) and IP66 (NEMA 4X) cased pumps
- Dual voltage, 115 V/230 V 50/60 Hz
- Remote Analogue/Digital, RS232, RS485, PROFIBUS®, PROFINET®, SCADA and EtherNet/IP™ control options

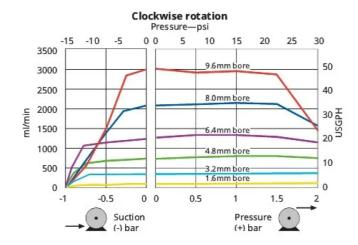


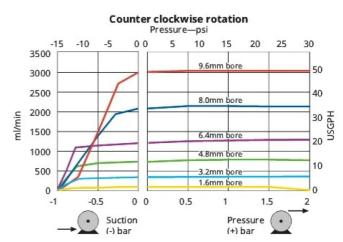




530 Drive with 520R2 Pumphead performance

520R2 twin sprung roller pumpheads for continuous 2.4 mm wall thickness tubing— Tube bore and flow rates — ml/min (USGPH)											
Tube material	Speed	0.5mm	1.6mm	3.2mm	4.8mm	6.4mm	8.0mm	9.6mm			
Pumpsil®, GORE® STA-PURE® Pump Tubing – Series PCS, GORE® STA- PURE® Pump Tubing – Series PFL	0.1- 220rpm	NA		0.18-390 (0- 6.18)	0.40-870 (0.01- 13.8)		·	1.60-3500 (0.03- 55.5)			
Marprene®/Bioprene®, PureWeld XL®	0.1– 220rpm	NA	0.04-92 (0- 1.46)	0.17-370 (0- 5.86)	0.38-830 (0- 13.2)	0.67-1500 (0.01- 23.8)		1.50-3300 (0.02- 52.3)			





Technical specifications

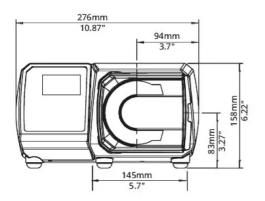
	530 Drive with 520R2 Pumphead
Pumphead number of rollers	2
Pumphead number of channels	1
Max. flow rate	3500 ml/min
Min. flow rate	0.04 ml/min
Max. flow rate	56 USGPH
Min. flow rate	0.0006 USGPH
Drive speed control ratio	2200:1
Drive speed	0.1 - 220 rpm
Operating temperature range	5 °C to 40 °C
Operating temperature range	40 °F to 104 °F
Weight	10.6 - 11.5 kg
Weight	23.4 - 25.4 lbs
Drive weight	9.82, 10.7 kg
Drive weight	21.6, 23.6 lbs
NEMA module weight	0.9 kg
NEMA module weight	2 lbs
Control types	EtherNet/IP™, Profibus®, Profinet®, Remote Analogue/Digital, RS232, RS485, SCADA
Drive control options	Bp, BpN, Du, DuN, DuS, En, EnN, Pn, PnN, S, SN, U, UN, US
Drive standards	CE, cETLus, C-Tick, IRAM, NSF/ANSI 61 (for Marprene tubing and loadsure elements), RoHS
Drive ingress protection	IP31, IP66, NEMA 2, NEMA 4X
Drive humidity	(Non-condensing) 80 % up to 31 °C (88 °F) decreasing linearly to 50 % at 40 °C (104 °F)
Drive noise	<70dBA at 1m
Max. altitude	2000 m
Drive power supply	115/230 V 1ph 50/60 Hz 135 VA
Compatible tubing bore size	1.6, 3.2, 4.8, 6.4, 8, 9.6 mm

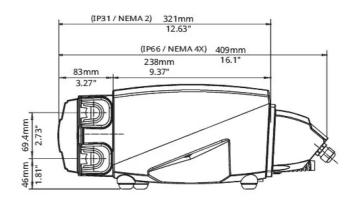
Materials of construction

	530 Drive with 520R2 Pumphead
Bearings	Stainless steel
Driveshaft	Electroless nickel plated carbon steel
Drain port assembly	Hytrel, PP (polypropylene)
Drive casework	Pressure die-cast aluminium LM24
Drive casework coating	Alocrom pre-treatment, Exterior grade polyester powder coat
Guide roller assembly	MoS2 filled Nylon 6 (Nylatron)
Drive keypad/HMI	Polyester
Drive rear blanking plate	Stainless steel 304
Pumphead body assembly	Acetal, Aluminium, Aluminium alloy, Brass, Polycarbonate (PC), Polyphenylene sulphide (PPS)
Pumphead guard	Polycarbonate (PC)
Pumphead roller assembly	MoS2 filled Nylon 6 (Nylatron), Polyphenylene sulphide (PPS), Stainless steel 316
Pumphead rotor assembly	Polyphenylene sulphide (PPS), Stainless steel 316
Pumphead track	Polyphenylene sulphide (PPS)
Seals	Neoprene, PTFE
Pumphead seals	Neoprene, PTFE
Switch-plate	Glass filled ABS plastic

Information listed covers the complete range.
For detailed specifications of individual models/components refer to user manual or contact WMFTS representative.

Dimensions





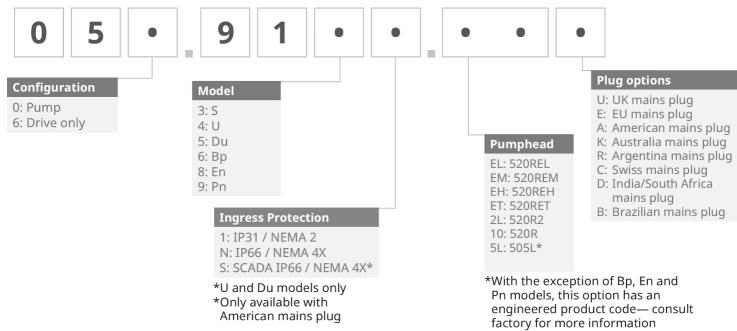
Control options

Key to I	oump drive	models																					
530S	530SN	530U	530U	N	530Du	5:	30Du	N	530B		530Bp	N.	530	IIS	530D	ıs	53	0En	530En	N	530Pn	530	PnN
Standard	Standard	Universal	Unive	rsal	Digital	Di	igital	al IP66	Bus Pu	ımp	Bus Pu		Univ	versal DA / IP66	Digital / Univer	sal	Ftl	nerNet/IP	EtherN	let/IP / NEMA 4)	PROFIN	PRC	FINET® /
	NEMA 4X		4X		Univers) l	NEMA	4X	/ Profi	bus	NEMA -	4X	NEN	ЛА 4X	NEMA	/ IP66 4X			1200 /	NEIVIA 4		11700	5 / NEMA 4
Manual	control																						
Pump d	lrive				530S	530S	N 5	30U	530UN	J 53	30Du	530Du	ıN	530Bp	530Bpl	N 530	ous	530Du	5 530	En 53	0EnN !	530Pn	530PnN
	keypad and co				✓	✓		✓	✓	_	✓	✓		✓	✓		✓	✓	,		✓	✓	✓
	flowrate or s				✓	√	_	✓	✓	_	✓	✓		✓	✓		✓	✓	\		✓	✓	✓
	ration with ch	oice of flo	w units		✓	✓	-	✓	✓	_	✓	√		√	✓		√	/	\ `	<u> </u>	✓	✓	✓
	se function				√	√	_	√	✓	_	✓	√			ļ .	_	<u>√</u>	✓					
Leak dete	art facility				✓ ✓	✓ ✓	-	✓ ✓	✓ ✓	+	✓ ✓	✓ ✓		✓ ✓	✓ ✓	_	√ √	✓ ✓	+	,	✓ ✓	✓ ✓	✓ ✓
	ng (Network C	ontrol)			· •	_ v	+	· ·		+		, v			-	+	<u> </u>	· •			<u> </u>		
	control	.oncroi)																_				_	
Pump d								5	305 530	ואפח	53011	530HN	5301	Du 5300) IN 530	Bn 53	0RnN	1 530115	530Di	IS 530F	n 530En	N 530P	n 530Pni
	able Start/Sto	n leak det	ector a	nd pres	SULLE SM	itch in	nut vi		303 33	USIN						юр <u>ээ</u>	оврі	33003	33000				
	losure or 5 V 1						pac	_			✓	✓	 	'	'					✓	/	✓	/
	able Start/Sto ustrial logic	p, leak det	ector a	nd pres	sure sw	itch in	put vi	а										_	1				
Direction	change and a r 24 V industri		ual togg	jle inpu	t via co	ntact cl	osure	or			v	√	_	_	,								
	change and a		ual togg	jle inpu	t via 11	0 V ind	ustria	1											1				
	peration of N	1emoDose	(foot/h	nand-sv	vitch or	logic i	nnut)				_	√	_		,			1			+		
	figurable digit											· /	Ť					1					
	figurable digit																	1	1				
Menu coi	nfigurable log	ic outputs									✓		✓										
Remote p	ressure/flow	sensors																		✓	✓	✓	✓
Analog	ue speed co	ntrol																					
Pump d	lrives							530	S 530S	N 5	30U 53	30UN 5	30D	ս <mark>530D</mark> ւ	ıN 530E	530 p	BpN	530US	530Du	530E	530En	N 530P	530PnN
	figurable inpu			mA						_	✓	√	✓	✓				✓	✓				
	outputs; 0-10							+	_	_	√	√	√	√		_		✓	√	+		_	
	nalogue inpu			ment of	diaphr	agm p	umps)		+	<u> </u>	√	✓ ✓	✓ ✓	-	-			✓		+	+	-
	quency outpu							+		+	•	•		+ *	+							-	
Security		11/10/01/01/0	00112								_				_	_						 •	,
Pump d			530S	530SN	J 53	0U !	530U	N !	530Du	53	30DuN	530	Bn	530Bp	N 53	ous	530[DuS 5	30En	530Er	N 53	0Pn 5	30PnN
	curity PIN loc		√	√		✓ /	√		√		√		<u>√</u>	✓		√		✓	√			√	√
Networ	k commun	ication																					
Pump d	lrives	5	305	530SN	530	U 5	30UI	N 5	30Du	530	0DuN	5301	Вр	530Bpl	N 53	ous	530D	uS 5	30En	530Er	N 53	0Pn 5	30PnN
RS485 ne	twork control									Т	√		•	<u> </u>				<i>,</i>					
RS232 ne	twork control								✓												İ		
Digital	pump comi	mands (l	Profib	us / Et	herNe	et/IP)																	
Pump d	lrives						53	0S 53	OSN 5	30U	530UI	N 530D)u 5	30DuN	530Bp	530Bp	N 5	30US 53	30DuS	530En	530EnN	530Pn	530PnN
	S® DP V0														✓	✓							
	T® (CC-B & N	etload Cla	ss III)				_	_			-		4				_					✓	/
EtherNet	/IP™ ication speed	- 6 0.6	1.1-1/-	4 - 1	2000 1-1-	: /-	+	_			-		_				+			✓	✓	-	
	speed: 10/100		<u> </u>			JILS/S	+	_					+		'		+			1	V		
	speed: 10/100						+	-					+				+			_ `	-		
	ect bus speed			- p											V	✓							1
Speed set point						\top	\neg				\top		√	√	\top			✓	√	1	✓		
Speed feedback											╛		✓	√	\perp			√	√	1	V		
Flow calibration function											$\perp \! \! \! \! \! \! \! \! \! \! \! \! \! \! \! \! \! \! \!$		✓	✓	\perp			✓	√	√	✓		
Hours run											\perp		✓	✓	\perp			✓	✓	✓	√		
	Revolution counter													✓	✓		1		✓	✓	 	✓	
Revolutio								+					+				+	-					
Revolutio	ection						\perp		\perp				+		v	✓				√	√		V
Revolution Leak dete Low fluid	ection level alarm														✓ ✓	√ √	+			J J	V	✓ ✓	/
Revolution Leak dete Low fluid Diagnost	level alarm ic feedback														v	✓				\ \ \ \ \ \ \ \ \ \ \ \ \ \ \ \ \ \ \	\ \ \ \	\frac{1}{\sqrt{1}}	✓ ✓
Revolutio Leak dete Low fluid	level alarm ic feedback aliser														✓ ✓	√ √				J J	V	✓ ✓	V

^{*}Range of 3rd party pressure/flow sensors supported—see compatible sensor list on www.wmftg.com/literature

^{**}Dispensing (Network/Manual) - Store up to 100 recipes locally or via network control. Features include volume, flow rate, antidrip, ramp and time delays. Run these as batches using local, network or manual keypad control.

Product codes



Product codes

Tubing 2.4 mm wall thickness tubing for 520R2										
Tube bore	Tube	Pumpsil®	PureWeld XL®	Bioprene®	STA-PURE® PCS	STA-PURE® PFL	Marprene®			
1.6mm (1/16in)	119	913.A016.024		933.0016.024	961.0016.024	966.0016.024	902.0016.024			
3.2mm (1/8in)	120	913.A032.024	NA	933.0032.024	961.0032.024	966.0032.024	902.0032.024			
4.8mm (3/16in)	15	913.A048.024	1	933.0048.024	961.0048.024	966.0048.024	902.0048.024			
6.4mm (1/4in)	24	913.A064.024	941.0064.024	933.0064.024	961.0064.024	966.0064.024	902.0064.024			
8.0mm (5/16in)	121	913.A080.024	1	933.0080.024	961.0080.024	966.0080.024	902.0080.024			
9.6mm (3/8in)	122	913.A096.024	NA	933.0096.024	961.0096.024	966.0096.024	902.0096.024			

Disclaimer: All flow rates shown were obtained pumping water at 20 °C (68 °F) with zero suction and delivery heads. The information contained in this document is believed to be correct but Watson-Marlow Limited accepts no liability for any errors it contains and reserves the right to alter specifications without notice. It is the user's responsibility to ensure product suitability for use within their application. Watson-Marlow, LoadSure, Pumpsil, PureWeld XL, Bioprene, Marprene are registered trademarks of Watson-Marlow Limited. Tri-Clamp is a registered trademark of Alfa Laval Corporate AB. GORE and STA-PURE are registered trademarks of W.L. Gore and Associates. Please state the product code when ordering pumps and tubing.

wmfts.com/global



27 November 2023